

DCA – 602 Retention for Restricted licence (allopathic drugs)

Drugs Department



Table of Content

1.	Pro	oject Overview	3
		neral Information	
2	2.1.	Tools Required	3
4	2.2.	Starting your Computer	3
		rpose	
4.	4. Scope		4
5.	Get	tting Started	4
6.	Ser	rvices Offered under Drugs Department	4
7.	Ap	plying for 'Retention for Restricted licence (allopathic drugs) (DCA-602)' service	6
7	'.1.	Operator Login	6
8.	Dis	sclaimer	11



Tamil Nadu Drugs Department User Manual

E-DISTRICT TAMIL NADU USER MANUAL

(Government of Tamil Nadu)

1. Project Overview

Districts are the de facto front-end of government where most Government-to-Consumer or G2C interaction takes place.

The e-District project was conceptualized to improve this experience by creating an automated workflow system for the district administration and help in providing the citizen efficient department services through Common Service Centers (CSCs), the primary front-end channels envisaged under the National e-Governance Plan by Department of Information Technology (DIT), Ministry of Communication and Information Technology (MCIT), Government of India.

2. General Information

Let's Start!!

2.1. Tools Required

You will be provided with the following basic infrastructure:

• Computer (CPU, Monitor, Keyboard & Mouse)

Network Connection (as per requirement)
Peripherals (as per requirement)

• Browser (Google chrome, Version 37)

• Uninterrupted Power Supply (UPS)

2.2. Starting your Computer

<u>Steps</u>

- 1. Ensure all cables are connected between the computer, network connection, peripherals & UPS
- 2. Plug the UPS to the electrical socket
- 3. Switch 'ON' the electrical socket
- 4. Switch 'ON' the UPS
- 5. Press the (power button) on the computer
- 6. Allow the system to boot up



- 1. Switch 'ON' the UPS only after you have switched 'ON' the power socket
- 2. Switch 'ON' the computer only after you have switched "ON' the UPS
- 3. Switch 'OFF' the power socket in there is an electrical spark in the socket



- 4. Do not start the computer in case the UPS is not fully charged
- 5. Do not start the computer in case any of the wires are in contact with water sources / moisture



6. In case you are not sure whether the computer is connected in the right way – please contact the system engineer



3. Purpose

This document is an integral part of e-District application user manuals. The objective of this document is to provide step-by-step assistance to the user on how to apply for Retention for Restricted licence (allopathic drugs) (DCA-602) service

4. Scope

The scope of this document is to cover the 'Retention for Restricted licence (allopathic drugs) (DCA-602)' service offered under Drugs Department.

5. Getting Started

Following points and guidelines may be referred while accessing the e-district application:

- User must have valid username and password
- Make relevant and correct entries only
- Recheck the entries before clicking on Submit button
- Mandatory fields cannot be left blank
- Mandatory/Optional documents should be attached as per requirement
- Do not make false entries

6. Services Offered under Drugs Department

Following services are offered under the Drugs Department:

- DCA-401: Licence to Grant of Licence for Additional Section for Applied Products (DCA-407)
- 2. DCA-402: Licence to Grant or Renewal Homeopathic Medicines
- 3. DCA-403: Licence to Grant Restricted Licence (allopathic drugs)
- 4. DCA-404: Licence to Grant Specified in Schedule x Drugs
- 5. DCA-405: Obtain Duplicate Licence
- 6. DCA-406: Grant/Renewal of Licence for Manufacture of Drugs for sale Allopathic Drugs
- 7. DCA-407: Grant of Licence for Additional Section for applied products (Category)
- 8. DCA-408: Grant of Test License
- 9. DCA-409: Grant/Renewal of Loan Licence for Manufacture of Drugs for sale Allopathic Drugs
- 10. DCA-410: Grant/ Renewal of Repacking Licence for Allopathic Drugs
- 11. DCA-411: Grant/Renewal of License for Manufacture of Drugs for sale Homeopathic Medicines.
- 12. DCA-601: Retention for Allopathic Drugs licence Sales



Tamil Nadu Drugs Department User Manual

- 13. DCA-602: Retention for Restricted licence (allopathic drugs)
- 14. DCA-603: Retention for Schedule X drugs
- 15. DCA-604: Retention for Allopathic Drugs Manufacture for sale
- 16. DCA-605: Retention of Loan License for Manufacture of Drugs for sale Allopathic Drugs
- 17. DCA-606: Retention of Repackaging License for Allopathic Drugs

To launch E district - ONLINE

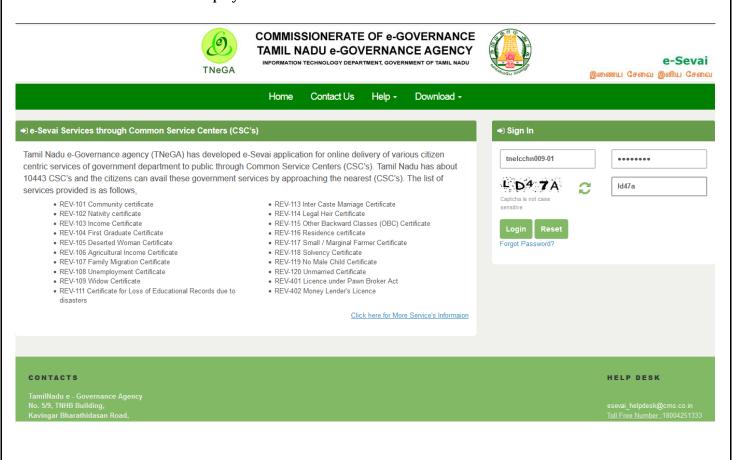
- a. Double click on the open the browser
 - i. The browser will be open with default page or blank page
 - ii. Enter the URL and press enter button on keyboard

User starts with the given steps after opening the internet explorer

STEP 1: Open the Tamil Nadu e-District website by typing the below given URL in address bar of browser

URL: https://tnesevai.tn.gov.in/Default.aspx

STEP 2: Below Screen will display.





Tamil Nadu Drugs Department User Manual

7. Applying for 'Retention for Restricted licence (allopathic drugs) (DCA-602)' service

STEP1: Open the e-District Government of Tamil Nadu link.

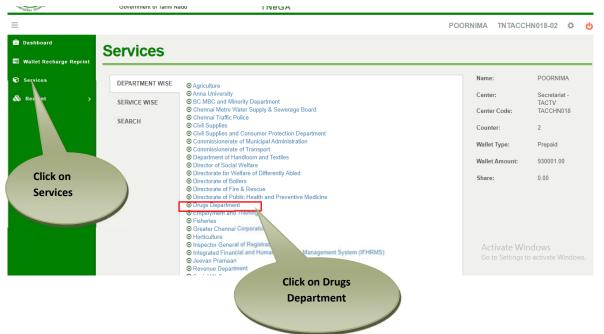
STEP2: Operator Login Page display like this.

STEP 3: Enter the Correct login credentials.

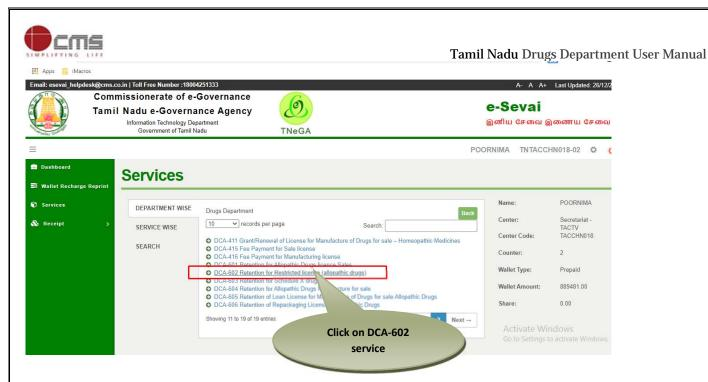
STEP 4: Click on Login.

7.1. Operator Login



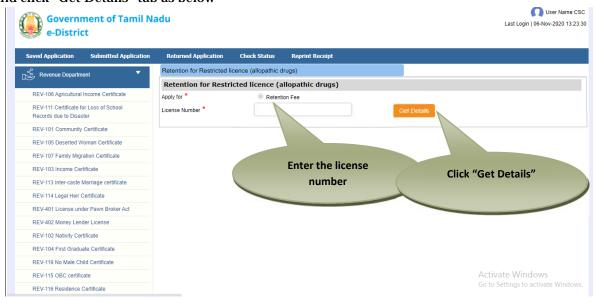


STEP 7: Click on "DCA-602" service



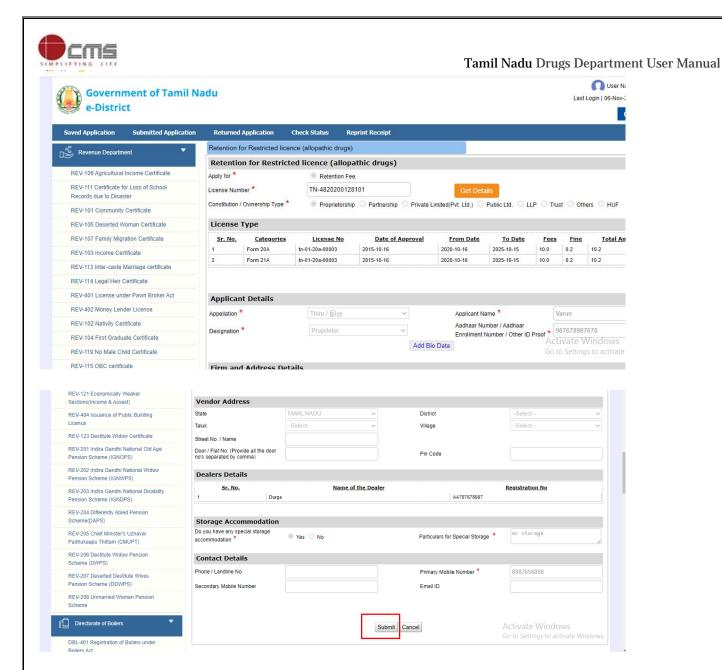
STEP 8: Entering the License Number

After clicking the required service, page will redirect the retention service page where user have to enter license number and click "Get Details" tab as below



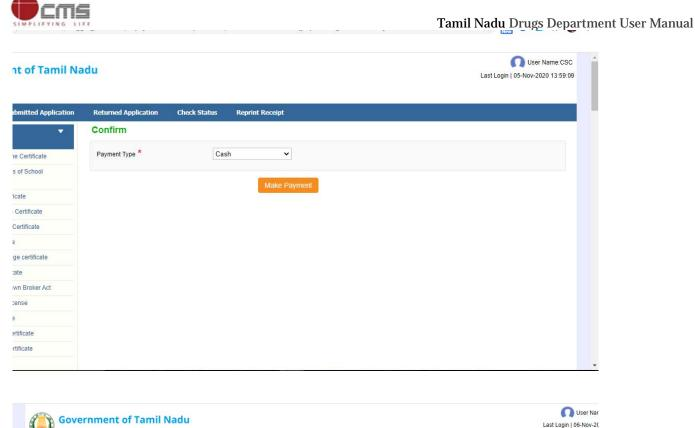
STEP 9: Submitting the application

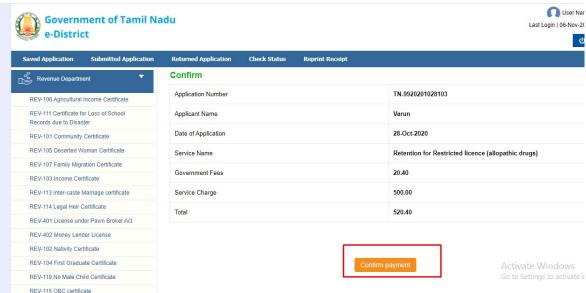
After clicking the get details tab, all the details of the license number will be fetched. Once the user check the details, he have to submit the application.



STEP 10: Making Payment

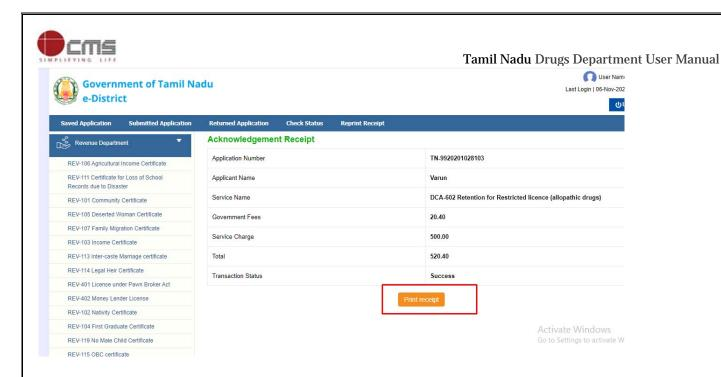
After clicking the submit button, page will be redirected to payment page, where user have to make payment and confirm the payment after checking the payment details. Service Charges will be shown and same will be deducted from operator wallet.





STEP 11: Printing the receipt

Once payment gets successful, page will be directed to acknowledgement page where user can download the Acknowledgement receipt in PDF format as below.



Acknowlegement Receipt Format:



© 2019. Government of Tamil Nadu. All rights reserved.

